

Accurate Reliable Affordable

PRODUCT CATALOG

TEST & MEASUREMENT INSTRUMENTS UP TO 65 GHZ MADE IN SWITZERLAND

0.00 dam **FFF**

¢

O PWR BIN DE

Content

Product	Frequency Range	Phase Noise at 1 GHz at 20 kHz	Page
Analog Signal Generators			
Single-Channel			
APSINX010	9 kHz to 6.1 GHz	-128 dBc/Hz	4
APSIN6G	9 kHz to 6 GHz	-128 dBc/Hz	4
APSINXXG	9 kHz to 26.5 GHz	-128 dBc/Hz	4
APULN	8 kHz to 40 GHz	-144 dBc/Hz	6
APMQS20	8 kHz to 20 GHz	-146 dBc/Hz	6
APLCXX	9 kHz to 54 GHz	-150 dBc/Hz	10
APHSPXX	1 kHz to 51 GHz	-155 dBc/Hz	10
Multi-Channel			
APMS	300 kHz to 40 GHz	-145 dBc/Hz	8
APLCXX-X	9 kHz to 54 GHz	-150 dBc/Hz	10
APHSPXX-X	1 kHz to 51 GHz	-155 dBc/Hz	10
Vector Signal Generators			
APVSGXX(-X)	100 kHz to 40 GHz	-145 dBc/Hz	12
Frequency Synthesizers Single-Channel			
APSYN140	8 kHz to 40 GHz	-145 dBc/Hz	14
APSYN420	10 MHz to 20 GHz	-128 dBc/Hz	14
APMSYN22	100 kHz to 22 GHz	-132 dBc/Hz	14
APMSYN40	1 MHz to 40 GHz	-145 dBc/Hz	14
APUASYN20	8 kHz to 20 GHz	-125 dBc/Hz	14
Multi-Channel			
APSYN140-X	8 kHz to 40 GHz	-145 dBc/Hz	16
APUASYN20-X	8 kHz to 20 GHz	-125 dBc/Hz	16
Phase Noise Analyzers			

АРРН	1 MHz to 40 GHz	18
APNA	1 MHz to 65 GHz	18

Company Profile

AnaPico is an ISO9001:2015 certified technology leader developing, manufacturing and supplying RF and MW test & measurement instruments for a wide range of civilian and governmental applications. Established in 2005 in Zurich, Switzerland, AnaPico has been heavily investing in R&D and is dedicated to creating and continuously improving its innovative and cost-efficient T&M solutions that have bestin-class performance and unique features.

All our products are manufactured and 100% tested in Switzerland.

Our current product offering consists of the following:

- RF and Microwave Signal Generators up to 54 GHz
 - analog Signal Generators with lowest phase noise
 - ultra-agile with digital modulation
 - phase-coherent multiple outputs
 - different models ranging from 1 kHz to 54 GHz
- Standard and customized Frequency Synthesizers
 - wideband from 8 kHz to 20 or 43 GHz
 - ultra-compact with USB/LAN/FCP interfaces
 - fastest (<5 μs) switching option: BCD/Binary format

• Signal Source - & Phase Noise Analyzers up to 65 GHz

- highly flexible analysis of absolute and residual phase and amplitude noise, pulsed and CW
- different models up to 7, 20, 26, 40, 50 or 65 GHz
- transient analysis, short- and long-term stability analysis, one-step VCO characterization
- spectral analysis

Unique features of our products are:

- Outstanding signal purity and lowest phase noise
- High output power and fast switching speed
- Ultra-low measurement sensitivity
- Compact size and lightweight
- Low power consumption and optional battery operation
- Flexible customization of hard- and software

What you can expect from us

At AnaPico we create Swiss made instruments with unique features. Our experienced engineering team has outstanding hardware and software skills and in partnership with our contracted distributors, AnaPico operates a growing service network in the world, offering services that meet customer expectations!



- ✓ High reliability, superior performance instruments with low cost of ownership
- ✓ Short lead and service turnaround times
- ✓ Quick and competent after-sales support
- Continued hard- and software support and updates

SERVICES

In partnership with our contracted distributors, AnaPico operates a growing service network worldwide, offering the following services.

Calibration

All our T&M Instruments are fully calibrated and delivered together with our calibration certificates. We recommend that our customers return the instruments to our local authorized service facilities or our headquarters in Switzerland for re-calibration every 2 years.

Maintenance and repair

All new products of AnaPico have a standard 2-year warranty period. The warranty period is extendable up to 5 years. Our product repair and calibration service is available for 5 additional years after product phase-out.

Product updates

Firmware and graphical user interface (GUI) software for all our products are continuously maintained and updated. They are available on our webpage and free-of-charge for our customers. Our local service facilities and partners also offer these updating services.

Technical and logistic support

Our locally contracted distributors have trained and knowledgeable engineers and service personnel ready to help our customers with requirement clarifications, instrument trial uses, application support, and delivery and service-related logistics.

APSINX010HC & APSINXXG & APSIN6G ANALOG SIGNAL GENERATORS FROM 9 KHZ UP TO 26.5 GHZ

The APSINX010 and APSIN6G are analog RF signal generator series covering RF frequency ranges from 9 kHz to 2, 4 and 6.1 GHz. The APSINXXG is an analog signal generator series covering microwave frequency ranges from 9 kHz to 6, 12, 20 and 26.5 GHz. A combination of characteristics including good signal purity, low phase noise, fast switching speed and wide output power range, along with their very compact size, lightweight and low power consumption makes these instruments very well usable in labs, production environments and outdoor applications.



Option 1URM: 19" rack-mountable form factor



Option EB: Power bank adapter







APSINX010

APSINXXG

Option RM: 3HU 19" rack-mount kit mounting 2 portable units

SPECIFICATION:	5
----------------	---

	RF		Microwave	
Models	APSIN2010HC APSIN4010HC APSIN6010HC	APSIN6G	APSIN12G APSIN20G APSIN26G	
Frequency Range Resolution	9 kHz to 2, 4 or 6.1 GHz	9 kHz to 6 GHz 0.001 Hz 100 kHz (9 kHz with opti to 12, 20 or 26.5 GHz 0.001 Hz		
	0.001 Hz	0.001 Hz	0.001 Hz	
Power Range	-30 to +18 dBm (-120 to +17 dBm with PE3)	-20 to +25 dBm (-120 to +25 dBm with PE3)	-20 to +15 dBm (-90 to +25 dBm with PE3/HP) (-120 to +25 dBm with PE2/HP)	
		0.01 dB		
Harmonics	-30 dBc (-50 dBc with option FILT)			
Switching Speed 400 μs 300 μs (<30 μs with option FS)		300 µs (<30 µs with option FS)		
Phase Noise At 1 GHz	at 10 Hz: -80 dBc/Hz at 1 kHz: -117 dBc/Hz at 100 kHz: -130 dBc/Hz at 10 MHz: -150 dBc/Hz	at 10 Hz: -80 dBc/Hz at 1 kHz: -117 dBc/Hz at 100 kHz: -128 dBc/Hz at 10 MHz: -150 dBc/Hz	dBc/Hz at 1 kHz: -117 dBc/Hz 28 dBc/Hz at 100 kHz: -128 dBc/Hz	
Remote Control	Ethernet, USB, GPIB			
Modulation	AM, FM, PM, PULSE, Chirp, AVIO (ILS, VOR) AM, FM, PM, PULSE, Chirp, N-Pulse		-	
Sweeps	List, Frequency, Power			
Dimensions (W x L x H), Weight	173.6 x 270.7 x 116.9 mm; [6.83 x 10.66 x 4.60 in], 2.5 kg [5.5 lbs]			



KEY FEATURES

High output power, low phase noise Comprehensive AM, low-distortion, wideband DC-FM, and high-speed pulse modulation Powerful trigger and sweeping modes

DC power supply, internal / external battery operation

Touch display, web browser- or desktop application GUI

APPLICATIONS

General purpose compact signal source

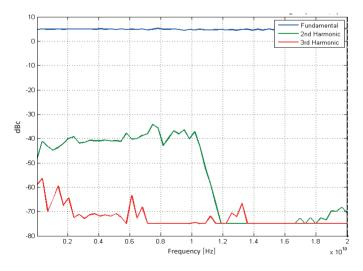
EMC / EMI testing

Service and verification

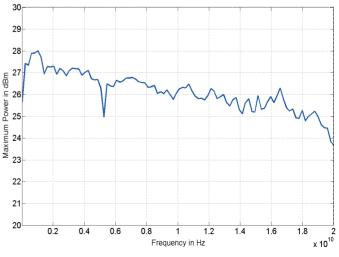
Portable, battery operated source for field operation

AVAILABLE OPTIONS

AVAILABLE OPTIONS		APSINX010HC	APSIN6G	APSINXXG
9К	Frequency range extension to 9 kHz (APSIN12G/20G)	-	-	✓
НР	Higher output power	-	-	✓
PE3	Mechanical step attenuator down to -90 dBm	✓	\checkmark	✓
PE2	Mechanical step attenuator down to -120 dBm	-	-	✓
NM	Remove modulation (APSIN20G/26G)	-	-	✓
NP	Narrow pulse modulation	-	_	✓
FS	Fast switching speed	-	\checkmark	✓
AVIO	Avionics modulation capability (VOR/ILS)	✓	\checkmark	-
B3	Internal rechargeable battery module	✓	\checkmark	✓
EB6	External power bank adapter cable	✓	\checkmark	✓
1URM	19" 1HU rack-mount module	✓	✓	✓
BAG	Portable Bag	✓	\checkmark	✓
DATA	Commercial Calibration Certificate with test data	✓	\checkmark	✓
FLASH	MicroSD card slot for removable SD memory	✓	\checkmark	✓
GPIB	GPIB interface	✓	\checkmark	✓
IEC	IEC 17025 calibration with certificate	✓	\checkmark	✓
OEM	OEM package	✓	\checkmark	✓
REAR	Move output to the rear panel	✓	\checkmark	✓
ReCal	Recalibration with certificate (recommended: 2-year interval)	✓	\checkmark	✓
RM	19" 3HU rack-mount kit	✓	√	✓
WE	One year warranty extension (standard: 2 years)	✓	\checkmark	✓



APSIN20G: Harmonic performance



APSIN20G: Typical maximum output power (option HP)

APULN & APMQS20

ULTRA-LOW NOISE RF MICROWAVE SIGNAL GENERATORS FROM 100 KHZ UP TO 40 GHZ

Ultra-low noise RF Microwave Signal Generators starting from 100 kHz up to 12.75, 20, 26 or 40 GHz

The APULN is a high-performance analog signal generator (analog signal source) series covering RF and microwave frequency ranges from 100 kHz (optionally 8 kHz) to 12.75, 20, 26 and 40 GHz. A combination of characteristics such as good signal purity, ultra-low phase noise, high output power and fast switching speed, along with their very compact size, low weight and low power consumption makes these instruments very well usable in labs, manufacturing, and outdoor applications.



APULN front and rear

APMQS20 Microwave Signal Generator from 10 MHz to 20 GHz

The APMQS20 microwave signal source modules deliver instrument-grade performance, increased functionality, and efficient power consumption at a reduced size and affordable cost. The design combines low phase noise with fast switching capability, covering a wide frequency range from 8 kHz up to 20 GHz. The low spurious and harmonic content of the signal makes it ideally suitable for many demanding applications.

The unit contains a high stability OCXO, providing accurate, power-calibrated, phase-lockable output signals.



APMQS20

Models	APULN	APMQS20
Frequency		
Range	100 kHz (8 kHz with opt. 8K) to 12.75, 20, 26, or 40 GHz	10 MHz (8 kHz with option 8K) to 20 GHz
Resolution	0.001 Hz	0.001 Hz
Power Range	-20 to +25 dBm	-20 to +15 dBm
Fower Kange	-55 to +25 dBm (with PE4) / -120 to +25 dBm (with PE2)	
Switching Speed	500 μs (30 μs with option FS)	500 μs (20 μs with option FS)
	at 10 Hz: -87 dBc/Hz (-98 dBc/Hz with option LN)	at 10 Hz: -85 dBc/Hz
Phase Noise At 1 GHz	at 1 kHz: -130 dBc/Hz	at 1 kHz: -133 dBc/Hz
Phase Noise At T GHZ	at 20 kHz: -144 dBc/Hz	at 20 kHz: -145 dBc/Hz
	at 100 kHz: -148 dBc/Hz	at 10 MHz: -155 dBc/Hz
Harmonics	-48 dBc with option FILT	-40 dBc
Remote Control	Ethernet, USB, GPIB	Ethernet, USB
Modulation	PULSE, AM, FM, PM, Pulsed Chirp	PULSE
Sweeps	List, Frequency, Power	
Dimensions (W x L x H),	174 x 290 x 113 mm [6.85 x 11.42 x 4.45 in],	177.8 x 127 x 25.4 mm [7.0 x 5.0 x 1.0 in],
Weight	2.5 kg [5.5 lbs]	< 1.0 kg [< 2.2 lbs]

KEY FEATURES APULN

- Excellent signal purity: Low phase noise and low spurious Advanced pulse modulation 20 ns pulse width (digital ALC) Low aging rate 0.02 ppm year Broadband and fast CHIRP modulation
- Combination of low-phase noise / fastest switching
- Powerful and easy to use touch-display control

Portable operation from external 24V DC power bank

Remote control via Labview drivers, API programming library

KEY FEATURES APMQS20

APMQS20 is a replacement for the QuickSyn models	
Combination of low-phase noise and low spurs	
Fast-switching speed	
Outstanding power level accuracy	
Communication capabilities through USB, LAN, and SPI ports	

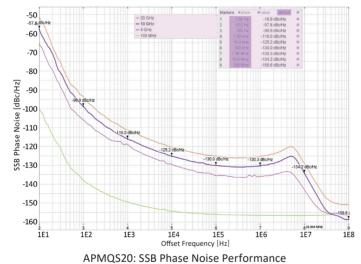
APPLICATIONS

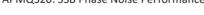
LO substitution in radar application	Chirp and pulse modulation for radar applications
Radar receiver testing	Automated production test

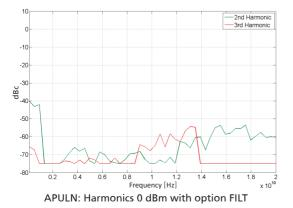
AVAILABLE OPTIONS

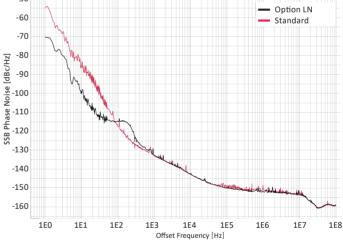
AVAILABLE OPTIONS		APULN	APMQS20	
8K	Frequency range extension to 8 kHz	✓	✓	
PE / PE2	Mechanical step attenuator down to -90 dBm / -120 dBm	✓	-	
PE4	Electrical step attenuator	✓	-	
MOD	Analog modulation	✓	-	
LN	Enhanced close-in phase noise & frequency stability	✓	-	
LN+	Enhanced close in phase noise & further enhanced long term frequency stability	✓	-	
FILT	Enhanced harmonic rejection	✓	-	
FS	Fast switching speed	✓	✓	
1URM	19" 1HU rack-mount module	✓	-	
BAG	Portable Bag	✓	-	
EB	External power bank adapter cable	✓	-	
FLASH	MicroSD card slot for removable SD memory	✓	-	
GPIB	GPIB interface	✓	-	
RM	19" 3HU rack-mount kit	✓	-	
VREF	Variable external reference	✓	-	

-50

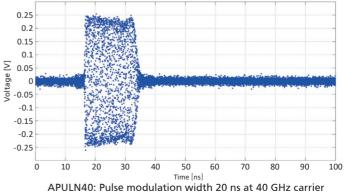












APMSXXG

MULTI-CHANNEL SIGNAL GENERATORS FROM 300 KHZ UP TO 40 GHZ

APMSXXG

The APMSXXG is a phase-coherent, multi-channel, ultrafast switching, and low phase noise signal generator series with a frequency range from 300 kHz to 6, 12, 20, 33 and 40 GHz. They are ideally suited for a wide range of applications where good signal quality, accurate signal level and wide output power range are required. Excellent phase noise is combined with good spurious and harmonic rejection and a leading-edge switching speed of 25 µs with option FS.

The unique phase coherent switching option adds the following feature:

- Phase-coherent switching: The phase relationship between 2 channels is deterministic
- Phase memory: After a channel switches back to a previous frequency, it behaves as if it had been continuously running at that frequency.

The APMS series has proven track record in fields such as quantum computing (QuBit manipulation and control), radar signal generation and satellite load testing.

The APMS generators come in a standard 19" 1U enclosure and offer USB and Ethernet control interfaces as well as the optional GPIB interface. Each interface allows for easy and fast communication using the SCPI 1999 command set. Remote control of the instrument can be guickly attained from any host system. A customer-supplied application programming interface (API) and programming examples for Matlab, Labview, C++ and other commercially available tools make test implementation very straightforward.



SPECIFICATIONS

Models	APMSXXG	
# of channels	1, 2, 3, 4	
Frequency		
Range	300 kHz to 6, 12, 20, 33, 40 GHz	
Resolution	<0.001 Hz	
Dower Pango	-20 to +25 dBm	
Power Range	-60 to +23 dBm (with PE4)	
Switching Speed	500 μs (25 μs with option FS)	
Phase Noise At 1 GHz	at 10 Hz: -87 dBc/Hz (-100 dBc/Hz with option LN) at 20 kHz: -145 dBc/Hz	
Phase Noise At T GHZ	at 1 kHz: -130 dBc/Hz at 100 kHz: -150 dBc/Hz	
Remote Control	Ethernet, USB, GPIB	
Modulation	AM, FM, PM, PULSE	
Sweeps	List, Frequency, Power, Phase	
Dimensions (W x L x H),	19'' 1HU enclosure: 440 x 470 x 44 mm [17.3 x 18.5 x 1.7 in],	
Weight	10 kg [22 lbs]	

KEY FEATURES

Very low phase noise	Phase coherent switching option
Fast switching	Multiple phase coherent outputs
Low harmonic distortion	Excellent channel-to-channel phase stability

APPLICATIONS

Radar simulation

Quantum computing High volume automated testing

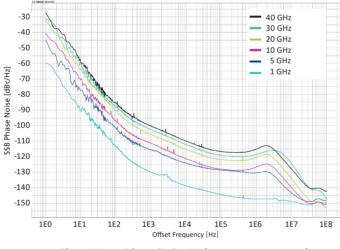
Phased array antenna / beamforming 5G Testing



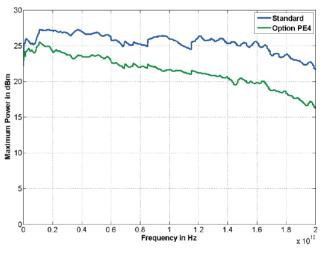
AVAILABLE OPTIONS

PE4	Electrical step attenuator
PHS	Phase coherent switching
MOD	Add amplitude, frequency, phase modulation capability
FS	Ultra-fast switching speed
NEC	Fast switching speed, narrow pulse (no export control required)
LN / LN+	Enhanced close-in phase noise & further enhanced long term frequency stability
FLASH	MicroSD card slot for removable SD memory
VREF	Flexible external reference frequency support in range 1 to 250 MHz
GPIB	GPIB interface
ні	High isolation 19" 1HU casing
DATA	Commercial calibration certificate with test data (per channel)
IEC	IEC 17025 calibration with certificate

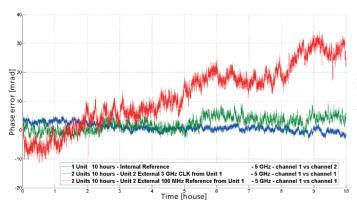
PERFORMANCE PLOTS



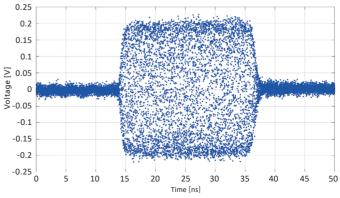




Maximum Output Power APMS20G with and without Option PE4



Channel-to-Channel Phase Stability under Different Test Conditions



APMS40G-ULN 25 ns Pulse Modulation – 40 GHz Carrier Frequency

APLCXX & APLCXX-X & APHSPXX & APHSPXX-X SINGLE- AND MULTI-CHANNEL SIGNAL GENERATORS FROM 9 KHZ UP TO 54 GHZ

APLCXX(-X)

The APLCXX(-X) is an agile ultra-low phase noise signal generator from 9 kHz to 12.75 GHz (APLC12), 20 GHz (APLC20), 40 GHz (APLC40) or 54 GHz (APLC50) with excellent harmonic and spurious performance.

The signal source is available as mountable module or in a desktop enclosure with display and front panel control.



Single-channel enclosure

APHSPXX(-X)

The APHSPXX(-X) series offers the industry's lowest phase noise signal generators, covering a frequency range from 1 kHz to 12.75 GHz (APHSP12), 20 GHz (APHSP20), 40 GHz (APHSP40) and 51 GHz (APHSP50).

APSHP provides outstanding spurs suppression and fast switching speed. For defense applications, the unit features a pulse modulator with the shortest rise/fall time in its class.



Multi-channel enclosure

SPECIFICATIONS

Models	APLCXX & APLCXX-X APHSPXX & APHSPXX-X				
# of channels	1, 2, 3, 4				
Frequency Range	10 MHz (9 kHz with option 9K) to 12.75, 20, 40, 54 GHz	10 MHz (1 kHz with option 1K) to 12.75, 20, 40, 51 GHz			
Power Range	-20 to +20 dBm -120 to +20 dBm (with PE2)	-20 to +20 dBm -120 to +20 dBm (with PE2)			
Switching Speed	500 μs (15 μs with option FS) 100 μs (5 μs with option FS)				
Phase Noise At 10 GHz	at 10 Hz: -65 dBc/Hz (-85dBc/Hz with LN(+)) at 1 kHz: -122 dBc/Hz at 20 kHz: -131 dBc/Hz at 100 kHz: -133 dBc/Hz	at 10 Hz: -65 dBc/Hz (-83 dBc/Hz with LN(+)) at 1 kHz: -127 dBc/Hz at 20 kHz: -139 dBc/Hz at 100 kHz: -143 dBc/Hz			
Harmonics	-5	0 dBc			
Non-Harmonics	f min to 4.5 GHz: -90 dBc 12.75 to 25.5 GHz: -70 dBc	4.5 GHz to 12.75 GHz: -80 dBc 25.5 to 51 GHz: -70 dBc			
Modulation	AM, FM, PM, PULSE				
Sweeps	List, Frequency, Power, Phase				
Remote Control	Ethernet	t, USB, GPIB			
Dimensions (W x L x H), Weight	Single-Channel: 232 x 393 x 96.75 mm [9.1 x 15.5 x 3.8 in], ≤10 kg [≤22 lbs] Multi-Channel: 19'' 2HU enclosure: 444 x 594 x 88 mm [17.5 x 23.4 x 3.5 in], 18 kg [39.7 lbs]				

KEY FEATURES

	APLCXX(-X)	APHSPXX(-X)	
Very low phase noise	✓	$\checkmark\checkmark$	
Fast switching	\checkmark	$\checkmark\checkmark$	
Low harmonic distortion	✓	\checkmark	
Non-harmonic spurious	✓	\checkmark	
Phase coherent switching option	✓	\checkmark	
Multiple phase coherent outputs	✓	\checkmark	
Excellent channel-to-channel phase stability	\checkmark	\checkmark	

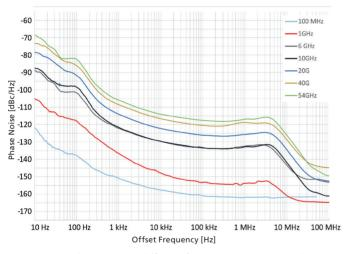
APPLICATIONS

LO substitution	Radar pulse simulation		
Receiver blocking test	Transmitter / receiver intermodulation		
ADC Characterization	Quantum computing		

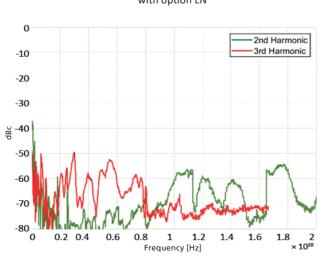
MOST IMPORTANT AVAILABLE OPTIONS

MOST IMPORTANT AVAILABLE OPTIONS		APLCXX(-X)	APHSPXX(-X)
1К	Frequency range extension to 1 kHz	-	~
9К	Frequency range extension to 9 kHz	✓	-
PE2	Mechanical step attenuator down to -120 dBm	✓	✓
PHS	Phase coherent switching	✓	_
MOD	Add amplitude, frequency, phase modulation capability	✓	~
PULSE	Pulse modulation	✓	~
FS	Fast switching speed	✓	~
LN / LN+	Enhanced close-in phase noise & further enhanced long term frequency stability	✓	✓
FLASH	MicroSD card slot for removable SD memory	✓	~
VREF	Flexible external reference frequency support in range 1 to 250 MHz	✓	~
GPIB	GPIB interface	✓	~

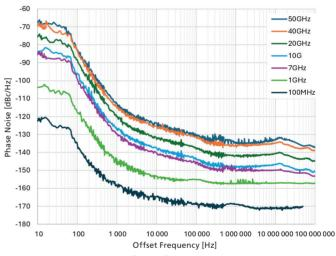
PERFORMANCE PLOTS



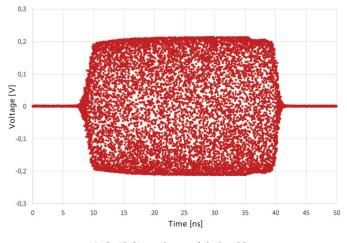
APLC: Phase noise at different frequencies, power +10 dBm, with option LN



APLC: Harmonics at +10 dBm



APHSP: Phase noise at different frequencies. Power level +10 dBm, with option LN(+)



APLC: 10 GHz pulse modulation 30 ns

Vector Signal Generators

APVSGXX & APVSGXX-X

SINGLE- & MULTI-CHANNEL ULTRA-AGILE VECTOR SIGNAL GENERATORS UP TO 40 GHZ

The APVSGXX(-X) is an ultra fast-switching vectormodulated signal source covering a continuous frequency range with models from 100 kHz to 4, 6, 12, 20 or 40 GHz.

The standard APVSG enables outstanding ultra-fast CW frequency sweeping, chirping, intra-pulse modulation, pulse shaping, all with very low phase noise. A high performance internal IQ modulator enables customized modulation waveforms and supports dedicated modulation schemes including avionics modulation.



APVSGXX

Streaming of pulse description words (PDWs) in combination of ultra-fast frequency hopping across the entire frequency range allows for the creation of complex radar signal scenarios.

The compact unit is fully controllable from its dedicated GUI or the touch panel display.

APVSGXX-X with 2, 3 or 4 channels is mounted in a 19" 2HU enclosure. Each output can be programmed independently in frequency, power, phase and modulation. The outputs are phase-coherent with excellent phase stability.



APVSGXX-X

SPECIFICATIONS

Models	APVSGXX & APVSGXX-X			
# of channels	1, 2, 3, 4			
Frequency				
Range	100 kHz to 4, 6, 12, 20, 40 GHz			
Resolution	0.001 Hz			
Power Range	-20 to +18 dBm / -120 to +15 dBm (with option PE2)			
Switching Speed	500 μs (3 μs with option UFS)			
Phase Noise At 1 GHz	at 10 Hz: -87 dBc/Hz (-100 with option LN) at 1 kHz: -130 dBc/Hz at 20 kHz: -145 dBc/Hz at 100 kHz: -150 dBc/Hz			
IQ Modulation Bandwidth	400 MHz			
Modulation	Digital I/Q, AM, PM, FM, PULSE, AVIO, AWGN			
Remote Control	Ethernet, USB, GPIB, FCP			
Sweeps	Complex lists, Frequency, Power			
Dimensions (W x L x H), Weight	Single-Channel: 182 x 301 x 124 mm [7.17 x 11.85 x 4.88 in], approx. 4 kg [8.8 lbs] Multi-Channel: 19'' 2HU enclosure: 444 x 572 x 86 mm [17.5 x 22.5 x 3.4 in], 18 kg [39.7 lbs]			

KEY FEATURES

Very low WVM

Ultra-fast switching and frequency hopping

500 MS IQ data rates, up to 512 MS deep internal playback memory

Various digital modulation standards supported

Pulse descriptor word streaming from memory or FCP (fast control port)

Supports third-party IQ file formats

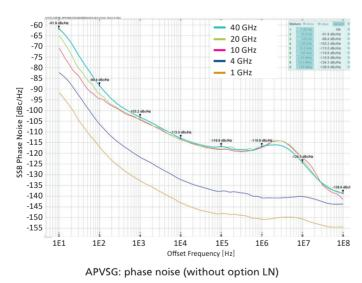
APPLICATIONS

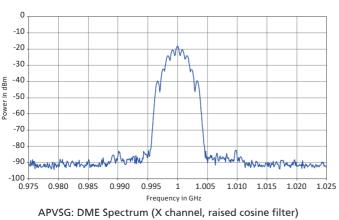
Arbitrary IQ waveform playback
Radar signal simulation, EW
Phased array signal generation for beamforming
Avionic modulation emulation
High speed antenna testing

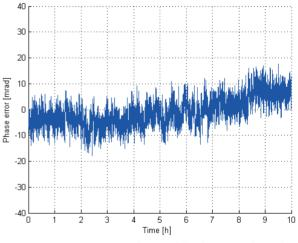
AVAILABLE OPTIONS

UFS	Ultra-fast switching speed
PDW	Pulse descriptor word
FCP	Fast control port
AWGN	Additive white gaussian noise generation, bandwidth selective
PE4	Electrical step attenuator
PE	Mechanical step attenuator (down to -90 dBm)
PE2	Mechanical step attenuator (down to -120 dBm)
AIQ	External analog IQ Inputs
LN	Enhanced close-in phase noise & frequency stability
LN+	Enhanced close in phase noise & further enhanced long term frequency stability

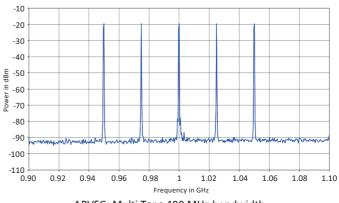
100K	Frequency range extension to 100 kHz
MOD	Analog modulations (AM, PM, FM, Pulse)
IVM	Internal digital modulation schemes
AVIO	Avionic modulations
VREF	Variable reference input
SD	MicroSD card slot for non-volatile storage of IQ data
SYNC	Multiple device synchronization
GPIB	GPIB interface
EB	External power bank adapter cable
BAG	Portable bag
ReCal	Recalibration with certificate (recommended: 2-year interval)
WE	One year warranty extension (standard: 2 years)







APVSG40-4: 38 GHz phase stability between Ch1 and Ch2 within 10h of operation



APVSG: Multi-Tone 100 MHz bandwidth

Frequency Synthesizers

APMSYN22 & APMSYN40 & APSYN420 & APSYN140 & APUASYN20 SINGLE-CHANNEL FREQUENCY SYNTHESIZER MODELS UP TO 43.5 GHZ

AnaPico offers a variety of single-output wideband synthesizers. Starting from as low as 8 kHz they cover beyond 43.5 GHz. Depending on the requirements the decives can offer exceptional phase noise, high output power, adjustable output amplitudes, harmonic filtering and extremely fast switching. The instruments are available in compact flange mount enclosures, in modules, in compact desktop enclosures with color touch display or in standard 1URM chassis. The instruments are controlled via SCPI command language using USB, Ethernet or GPIB. Drivers and API are supplied.



APMSYN22



APMSYN40



APSYN140 / 420 APUASYN20



Option TOUCH

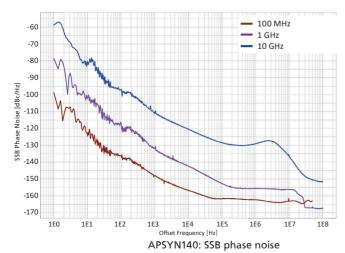
SPECIFICATIONS

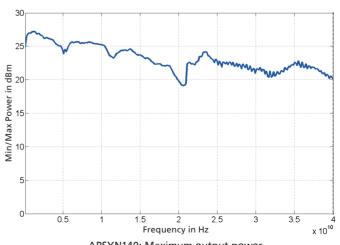
Models	APMSYN22	APMSYN40	APSYN420	APSYN140	APUASYN20	
Frequency						
Range	100 kHz to 22 GHz	1 MHz to 40 GHz	10 MHz to 20 GHz	100 kHz to 43.5 GHz	100 kHz to 20 GHz	
Resolution	0.01 Hz	0.001 Hz	0.001 Hz	0.001 Hz	0.01 Hz	
Accuracy	0.1 ppm	0.5 ppm	0.1 ppm	0.03 ppm	0.1 ppm	
Power Range	-20 to +25 dBm	-10 to +23 dBm	+23 dBm	-10 to +25 dBm	0 to +18 dBm	
Switching	500 µs	500 µs	180 µs	500 µs	500 µs	
Speed	(<10 µs with option FS)	(50 µs with option FS)	(25 µs with option FS)	(20 µs with option FS)	(10 µs with option FS)	
	at 10 Hz: -87 dBc/Hz	at 10 Hz: -80 dBc/Hz	at 10 Hz: -82 dBc/Hz	at 10 Hz: -100 dBc/Hz	at 10 Hz: -85 dBc/Hz	
Phase Noise	at 1 kHz: -122 dBc/Hz	at 1 kHz: -125 dBc/Hz	at 1 kHz: -118 dBc/Hz	at 1 kHz: -127 dBc/Hz	at 1 kHz: -115 dBc/Hz	
at 1 GHz	at 100 kHz: -132 dBc/Hz	at 100 kHz: -140 dBc/Hz	at 100 kHz: -128 dBc/Hz	at 100 kHz: -144 dBc/Hz	at 20 kHz: -125 dBc/Hz	
	at 10 MHz: -155 dBc/Hz	at 10 MHz: -150 dBc/Hz	at 10 MHz: -150 dBc/Hz	at 10 MHz: -155 dBc/Hz	at 10 MHz: -155 dBc/Hz	
Remote Control		Ethernet, USB	` `	Ethernet, USB, GPIB		
Modulation	PU	LSE	FM, PM, PULSE, Chirp	FM, PM, PULSE PULSE		
Sweeps			List, Frequency			
Dimensions	130 x 95 x 25 mm	60 x 150 x 26 mm	105 x 210 x 60 mm	105 x 270 x 60 mm [4.13	105 x 270 x 60 mm [4.13	
(W x L x H),	[5.12 x 3.74 x 0.98]	[2.36 x 5.9 x 1.02 in]	[4.13 x 8.27 x 2.36 in]	x 10.63 x 2.36 in], < 1.0	x 10.63 x 2.36 in], < 1.0	
Weight	<0.6 kg [< 1.3 lbs]	0.6 kg [1.3 lbs]	< 1.0 kg [< 2.2 lbs]	kg [< 2.2 lbs]	kg [< 2.2 lbs]	

APPLICATIONS		AP- SYN420	APUA- SYN20	APM SYN22	APM- SYN40
Automated Testing		\checkmark	\checkmark	✓	✓
Test equipment LO		VV	✓	✓	√ √
Wireless infrastructure		✓	✓	✓	✓
Military and Aerospace		✓	✓	✓	✓

KEY FEATURES		AP- SYN420	APUA- SYN20	APM SYN22	APM- SYN40
Low phase noise	√√	✓	√	✓	~~~
Highly phase-synchronous and -coherent switching option		-	_	-	-
Fast switching down to 20 µs	✓	✓	$\checkmark\checkmark$	VV	~
Pulse	✓	✓	✓	~	~
Chirps	✓	✓	-	-	-
FM, PM	✓	~	_	-	~
Internal OCXO, external variable reference		✓	\checkmark	✓	~
Single DC supply	✓	✓	✓	~	~

AVAILABLE OPTIONS			AP- SYN420	APUA- SYN20	APM- SYN22	APM- SYN40
8K	Frequency range extension to 8 kHz	-	-	\checkmark	-	-
EB	External power bank adapter cable Harmonic filtering (available with TOUCH)		_	\checkmark	-	-
FILT			-	-	-	-
FS	Fast switching speed	✓	✓	\checkmark	✓	✓
FCP	Fast control port	-	-	-	-	-
FM	Frequency/Phase Modulation	-	-	_	-	-
PHS	Phase coherent switching	-	-	_	-	-
FLASH	MicroSD card slot for removable SD memory	-	-	-	-	-
GPIB	GPIB interface	-	-	-	-	-
HI	High isolation 19" 1HU casing	-	-	-	-	-
IEC	IEC 17025 calibration with certificate	-	-	-	-	-
LN	Enhanced phase noise & frequency stability	✓	_	_	-	-
тоисн	Enclosure with touch display control	✓	-	\checkmark	-	-
VREF	Variable external reference	~	~	_	-	-
DATA	Commercial Calibration Certificate with test data	-	-	-	✓	✓





Frequency Synthesizers

APSYN140-X & APUASYN20-X

MULTI-CHANNEL FREQUENCY SYNTHESIZER MODELS UP TO 43.5 GHZ

AnaPico offers a variety of multi-channel wideband synthesizers. Starting from as low as 8 kHz they cover beyond 43.5 GHz. Depending on the requirements the APSYN and APUASYN series can offer exceptional phase noise, high output power, adjustable output amplitudes, harmonic filtering and extremely fast switching. The devices are available in compact flange mount enclosures or in standard 1URM chassis. The instruments are controlled via SCPI command language using USB, Ethernet or GPIB. Drivers and API are supplied.



APSYN140-X

APUASYN20-X

SPECIFICATIONS

Models	APSYN140-X	APUASYN20-X	
# of channels	1, 2, 3, 4		
Frequency			
Range	100 kHz to 43.5 GHz	100 kHz to 20 GHz	
Resolution	0.001 Hz	0.01 Hz	
Accuracy	0.03 ppm	0.1 ppm	
Power Range	-10 to +25 dBm	0 to +18 dBm	
Switching	500 µs	500 µs	
Speed	(20 μs with option FS)	(10 µs with option FS)	
	at 10 Hz: -100 dBc/Hz at 10 Hz: -85 dBc/Hz		
Phase Noise	at 1 kHz: -127 dBc/Hz	at 1 kHz: -115 dBc/Hz	
at 1 GHz	at 100 kHz: -144 dBc/Hz	at 20 kHz: -125 dBc/Hz	
	at 10 MHz: -155 dBc/Hz	at 10 MHz: -155 dBc/Hz	
Remote Control Ethernet, USB, GPIB			
Modulation FM, PM, PULSE PULSE		PULSE	
Sweeps	List, Frequency		
	Single: 105 x 270 x 60 mm [4.13 x 10.63 x 2.36 in], < 1.0	Single: 105 x 270 x 60 mm [4.13 x 10.63 x 2.36 in], < 1.0 kg [< 2.2	
Dimensions	kg [< 2.2 lbs]	lbs]	
(W x L x H), Weight	Multi: 430 x 460 x 43 mm [16.93 x 18.11 x 1.69 in], < 10	Multi: 430 x 460 x 43 mm [16.93 x 18.11 x 1.69 in], < 10 kg [< 22	
	kg [< 22 lbs]	lbs]	

KEY FEATURES				
		APUASYN20-X		
Low phase noise		✓		
Highly phase-synchronous and -coherent switching option	~~	✓		
Fast switching down to 20 µs	✓	~~~		
Pulse	✓	✓		
Chirps	✓	-		
FM, PM	✓	✓		
Internal OCXO, external variable reference	✓	✓		
Single DC supply	AC	AC		

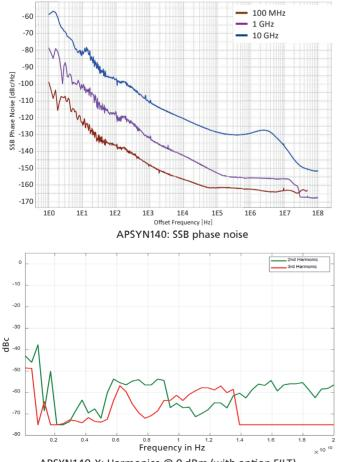


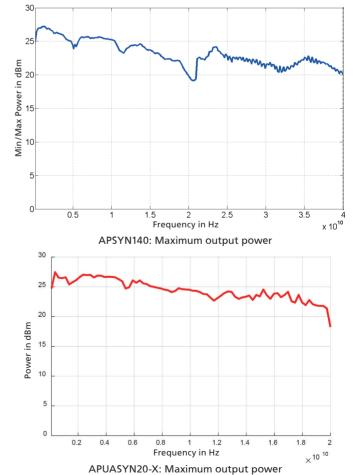
APPLICATIONS

APPLICATIONS	APSYN140-X	APUASYN20-X
Automated Testing	~	✓
Test equipment LO	~	$\checkmark\checkmark$
Wireless infrastructure	~	-
Military and Aerospace	~	✓

AVAILABLE OPTIONS

AVAILABLE OPTIONS		APSYN140-X	APUASYN20-X
8K	Frequency range extension to 8 kHz	~	~
FILT	Harmonic filtering (available with TOUCH)	~	-
FS	Fast switching speed	~	~
FCP	Fast control port	-	~
FM	Frequency/Phase Modulation	~	-
PHS	Phase coherent switching	~	-
FLASH	MicroSD card slot for removable SD memory	~	~
GPIB	GPIB interface	~	~
н	High isolation 19" 1HU casing	~	~
IEC	IEC 17025 calibration with certificate	~	~
LN	Enhanced phase noise & frequency stability	~	-
VREF	Variable external reference	~	-
DATA	Commercial Calibration Certificate with test data	✓	~





Phase Noise Analyzers

APPH & APNA

SIGNAL SOURCE ANALYZERS FROM 1 MHZ UP TO 65 GHZ

The APPH is a fully contained phase noise analyzer with models up to 7, 26, 40, 50 and 65 GHz. It offers an indispensable set of measurement functions for evaluating signal sources ranging from VHF to microwave frequencies, both active and passive non-self-oscillating devices like amplifiers, or frequency dividers. A mixed-signal system architecture with a FPGA cross-spectrum engine enables very fast signal processing and ultra-low phase noise sensitivity.

Built-in programmable power supplies and low-noise tuning voltages make the unit extremely flexible and easy to use.

The full set of functions includes:

- absolute and residual phase noise measurement of CW and pulse modulated signals
- amplitude noise measurement of CW and pulse modulated signals
- time stability measurements including Allan deviation
- cross-spectrum FFT analysis with 100 MHz bandwidth
- transient measurements
- oscillator test bench
- spectrum monitoring



APPH40G



Option LO offers access to internal LO's and individual RF channels

Models	APPH6040 APPH20G APPH40G	APNA20 APNA50 APNA60	
Frequency Range	1 MHz to 7, 26 or 40 GHz	1 MHz to 20, 50 or 65 GHz	
Input Power Range	-15 to +20 dBm		
Phase Noise Sensitivity	-190 dBc/Hz		
Analysis Range	0.01 Hz to 100 MHz		
Measurements	Phase noise (absolute & additive, CW, pulsed or burst-mode), amplitude noise (CW & pulsed), jitter, allan deviation, transients of frequency / power / phase, spectrum monitoring, VCO test bench	Phase noise (absolute & additive, CW, pulsed), amplitude noise (CW & pulsed), jitter, transients of frequency/power/phase, allan deviation	
Dimensions (W x L x H), Weight	468.0 x 341.0 x 152.5 [18.4 x 13.5 x 6.0 in] without handle, 11 kg [24.3 lbs]		

SPECIFICATIONS

KEY FEATURES

All-in-one compact measurement system
Measurements down to -190 dBc/Hz
Offset range from 0.01 Hz to 100 MHz
Highest flexibility & dynamic range by selectable internal or external references
Programmable low noise power supplies
Powerful GUI and programming interface

APPLICATIONS

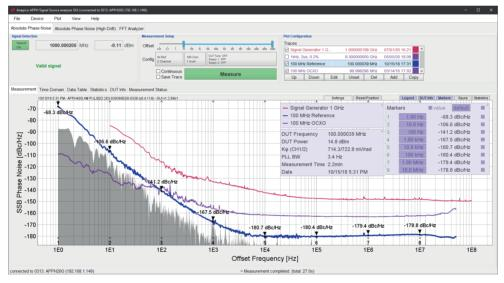
Ultra-low phase noise crystal oscillator analysis
Versatile phase noise and amplitude noise analysis
Analysis of pulsed signals
High-speed production testing of phase noise
Additive phase noise characterization of amplifiers, transmitters, mixers
Time stability analysis of clocks
VCO testing

AVAILABLE OPTIONS

AM	Amplitude noise measurements
APN	Additive phase noise measurement
APNS	Accessory: Traceable AM / PN noise standard
BURST	Burst mode phase noise measurement
GPIB	GPIB interface
LN	Ultra-low noise internal sources
LO	Access to internal references for residual phase noise measurements
PS06	Accessory: 1-6 GHz mechanical phase shifter

PS18	Accessory: 4-18 GHz mechanical phase shifter
PULSE	Pulsed signal measurement
ReCal	Recalibration with certificate
Recal	(recommended: 2-year interval)
SPEC	Spectrum monitoring
TRAN	Transient analysis
TSTAB	Time stability analysis
vco	VCO characterization
WE	One year warranty extension (standard: 2 years)

GRAPHICAL USER INTERFACE



APPH GUI: flexible desktop application to perform measurements via USB and ethernet

0 - 10 MHz -10 -20 -30 🗕 100 MHz **BN Sensitivity after 100 corr. [dBC/Hz]** - 300 - 500 - 500 - 500 - 500 - 500 - 500 - 500 - 500 - 500 - 100 1 GHz - 10 GHz -0 ----- 26 GHz 40 GHz - 10 MHz Option LN - 100 MHz Option LN - 1 GHz Option LN - 10 GHz Option LN - 26 GHz Option LN 40 GHz Option LN -190 -200 1E0 1E1 1E2 1E3 1E4 1E5 1E6 1E7 1 Frequency Offset [Hz]

APPH: Phase noise sensitivity after 100 correlation





Accurate Reliable Affordable

AnaPico AG Europa-Strasse 9 8152 Glattbrugg Switzerland

Phone: +41 44 440 00 50 Email: sales@anapico.com Web: www.anapico.com Scan for our datasheets and product info:

